Review Article

ISSN: 2394-9864



INTERNATIONAL JOURNAL OF LIFE SCIENCES AND REVIEW



Received on 08 February 2014; received in revised form, 08 May 2014; accepted, 04 December 2014; published 01 January 2015

AN UPDATE ON AYURVEDIC HERB VISHNUKANTA (CLITORIA TERNATEA LINN.): A REVIEW

Shashi Alok, Nitika Gupta *, Anurag Kumar and Anu Malik

Department of Pharmacognosy, Institute of Pharmacy, Bundelkhand University, Jhansi - 284182, Uttar Pradesh, India.

ABSTRACT: Clitoria ternatea, commonly known as Butterfly pea, is a medicinal plant belonging to the family Fabaceae. The plant is reported to be used in lithiasis, insect bites, skin diseases, asthma, burning sensation, ascites, inflammation, leucoderma, leprosy, hemicrania, amentia, and pulmonary tuberculosis. It is commonly called "Shankpushpi" in the Sanskrit language where it is reported to be a good "Medhya" (brain tonic). The major phytoconstituents found in Clitoria ternatea are the pentacyclic triterpenoids such as taraxerol and taraxerone, ternatins, alkaloids, flavonoids, saponins, tannins, carbohydrates, proteins, resins, and starch. Various secondary metabolites including triterpenoids, flavonols, anthocyanins, and steroids have been isolated from Clitoria ternatea Linn.

Keywords: Pharmacognosy, Microscopy, Macroscopy, Phytochemistry, Pharmacology

Correspondence to Author:

Nitika Gupta

Research Scholar, Department of Pharmacognosy, Institute of Pharmacy, Bundelkhand University, Jhansi - 284182, Uttar Pradesh, India.

E-mail: pharmacistnitika@gmail.com

INTRODUCTION: Herbal medicines are in great demand in the developed as well as developing countries for primary healthcare because of their wide biological and medicinal activities, higher safety margins, and lesser costs ¹. Medicinal plants are part and parcel of human society to combat diseases, from the dawn of civilization ¹. There exists a plethora of knowledge, information, and benefits of herbal drugs in our ancient literature of Ayurvedic (Traditional Indian Medicine), Siddha, Unani, and Chinese medicine ².



DOI:

10.13040/IJPSR.0975-8232.IJLSR.1(1).1-9

The article can be accessed online on www.ijlsr.com

DOI link: http://dx.doi.org/10.13040/IJPSR.0975-8232.IJLSR.1(1).1-9

Clitoria ternatea L. (Family: Fabaceae) is a perennial twining herb; stems are terete, more or less pubescent. The roots have a sharp, bitter taste and are useful in severe bronchitis, asthma, inflammation, and fever ³. The fatty acid content of Clitoria ternatea seeds includes palmitic, stearic, oleic, linoleic, and linolenic acids ⁴. The seeds also contain beta-sitosterol ⁵. Clitoria ternatea possesses nootropic, anxiolytic, antidepressant, and anticonvulsant ⁶, sedative ⁷ antipyretic, anti-inflammatory, and analgesic activities.

It enhances memory ⁸ and increases acetylcholine content in rats ⁹. Thus *Clitoria ternatea* merits further phytochemical, pharmacological and clinical investigations for the development of an effective natural remedy from Ayurvedic Rasayana to provide therapeutically effective lead compounds or extracts.

ISSN: 2394-9864

Plant Profile:

Family: Fabaceae

Synonyms: Albiflora, Bracteata, and Mearnsii



FIG. 1: CLITORIA TERNATEA

Vernacular names: 10

Sanskrit : Girikarnika, Vishnukranta

Assamese : Aparajita Bengali : Aparajita English : Clitoria Gujarati : Gokarni Hindi : Aparajita

Kannad : Girikarnika Balli, Girikarnika

Malayalam : Shankhapushapam Marathi : Gokarna, Aparajita

Oriya : Aparajita Punjabi : Koyal Tamil : Kakkanam Telugu : Dintena

Scientific Classification: 11

Kingdom : Plantae

Subkingdom : Viridaeplanta
Infrakingdom : Streptophyta
Division : Tracheophyta
Subdivision : Spermatophytina
Infrodivision : Angiospermae
Class : Magnoliopsida

Superorder : Rosanae Order : Fabales Family : Fabaceae Genus : Clitoria L.

Species : Clitoria Ternatea

Description: *Clitoria ternatea* has fine twining stems, 0.5-3 m long. The leaves are pinnate, with 5-7 elliptic to lanceolate leaflets, 3-5 cm long and shortly pubescent underneath. Flowers are solitary, deep blue to blue mauve; very short pedicellate and 4-5 cm long. Pods are flat, linear, beaked, 6-12 cm long, 0.7-1.2 mm wide and slightly pubescent with up to 10 seeds. The seeds are olive, brown or black in color, often mottled, 4.5-7 mm long and 3-4 mm wide ¹². The root system of *Clitoria ternatea* consists of a fairly stout taproot with few branches and many slender lateral roots. Multicellular trichomes, with two basal cells smaller than the terminal cells, are present. In Transverse section, leaf shows a dorsiventral structure.

All along the veins, prismatic crystals of calcium oxalate are present. The vein–islet number is 7.5, and palisade ratio is 6.0. The pods are (5-10 cm) long, flat, and 6-11 seeded ^{13, 14}. Cortex is composed of 10-12 layers of thin-walled almost polygonal or tangentially elongated cells, packed with mostly compound starch grains ^{15, 16}. All the ray cells are fully packed with starch grains, and few contain calcium oxalate crystals ^{17, 18, 19}.

Habitats: Clitoria ternatea is a deep-rooted, tall slender, climbing legume with five leaflets and a deep blue flower. It is well adapted to a variety of soil types (pH 5.5-8.9) including calcareous soils. It is surviving in both the extended rainfall regions and prolonged periods of drought. Propagation is done through seed. It exhibits excellent regrowth after cutting or grazing within a short period and produce high yields also ²⁰. Clitoria ternatea L. is well adapted to heavy cracking clay soils in northern Australia ²¹. It is also used as a cover crop and green manure. The seeds are normally sown from the beginning until the middle of the wet season. It persists best when grazed lightly during the wet season ²².

Distribution: It is found commonly as an escape in hedges and thickets throughout India to an altitude of 15 cm and in the Andaman Islands. It can be grown as a forage legume either alone or with perennial fodder grasses in Punjab, Rajasthan, Uttar Pradesh, Gujarat, Maharashtra, Madhya-Pradesh, Andhra-Pradesh and Karnataka ²³.

Plant Parts Used: Leaves, Seeds, Bark, Fruits, Sprouts, Stem

TABLE 1: CHEMICAL CONSTITUENTS

Part Used	Chemical Constituents	
Leaves	3 monoglucoside, 3- rutinoside,	
	neohisperidoside, aparajitin, beta-sitosterol,	
	and essential oil, kaempferol- 3- o-	
	rhamnosyl, 3- o- rhamnosyl Glycoside ²⁴ .	
Root	β- carotene, stigmast- 4- ene- 3, 6, diene	
	taraxerol & teraxerone, starch, tannins &	
	resins, flavonoids ²⁵ .	
Flower	delphinidin-3, 5-diglucoside, delphinidin-	
	3ß- glucoside, and malvidin- 3ß –	
glucoside, kaemphferol, p-coumaric		
Seeds	greenish-yellow fixed oil ²⁷ , palmitic,	
	stearic, oleic, linoleic, and linolenic acids ²⁸ .	

Traditional Uses:

Medicinal Uses in Asian Indian Medicine: Root:

- According to Chhattisgarh state, it is used as a diuretic, the crushed fresh root bark is taken with a cup of warm milk 20 days for 2 weeks.
- The root is used in the treatment of various diseases, like indigestion, constipation, fever, arthritis, and eye ailments.
- The root is also employed in cases of ascetics, enlargement of the abdominal viscera, sore throat and skin disease ²⁹.
- They are also demulcent and given in chronic bronchitis.
- Though they are purgative, they cause griping and tenderness, and hence are not recommended ³⁰.
- Root is administered with honey and ghee as a general tonic to children for improving mental faculties, muscular strength and complexion tonics and in epilepsy and insanity ³¹.
- The root-juice of the white-flowered variety is blown up the nostrils as a remedy for hemicrania.
- The decoction or powder of root is given in rheumatism and ear-diseases.

Leaves:

- In Assam, juice of leaves is mixed with salt and applied around ears in headache and swelling of adjacent gland to relieve pain.
- Juice is used as an anti-dote against snake bite ³².

- Leaves are used as poultices for swollen joints.
- In the traditional system of medicine particularly in Ayurveda, the roots, seeds, and leaves of clitoria ternatea have long been widely used as a brain tonic and are believed to promote memory and intelligence ³³.

Flowers:

- According to Irulas of the Kodiakkarai clitoria ternatea paste of flowers is applied to cure infections of the eye and for headache.
- Flowers are used as an antidote for snake-bites ³⁴.
- Among the two varieties, the whiteflowered one is found to be therapeutically more active and hence preferred.
- The blue-flowered variety is generally used as a substitute for the white-flowered one. The roots have an acrid and bitter taste and are credited with purgative, laxative and diuretic properties.

Seeds:

- Seeds are considered for colic, dropsy, and enlargement of abdominal viscera.
- They are also used in swollen joints ³⁵.
- 50 gm crushed seeds are taken with a cup of water once a day for 3 days. According to Rajshahi district in Bangladesh seeds are boiled in water, and the water strained through a cloth. 1/32 kg of the strained water is to be taken for 7 days in urinary problems ³⁶.
- *Clitoria ternatea* seed powder mixed with pepper was given in constipation. This was information given by villagers from Dharapuram Taluk, Tamil-nadu ³⁷.

Other uses:

- *Clitorea ternatea* is a highly palatable forage legume generally preferred by livestock over other legumes.
- It exhibits excellent regrowth after cutting or grazing within a short period and produce high yields.

- It can be grown with all tall grasses for rotational grazing, hay or silage.
- Butterfly pea is also used as a cover crop and green manure.
- Due to its attractive flower colors it is also grown as an ornamental plant ³⁸. The young shoots, leaves, flowers and tender pods are eaten as a vegetable in Kerala (India) and the Philippines.
- In Malaysia, the leaves are employed to impart a green color to food and the flowers to impart a bright blue color to rice cakes.

- The climber yields a useful green fodder throughout the year, particularly during the dry period and also dry feed ³⁹.
- It is grown either alone or with other perennial grasses in Punjab, Rajasthan, Uttar Pradesh, Gujarat, Maharashtra, Madhya Pradesh, Andhra Pradesh, Tamil Nadu and Karnataka in India. Besides suppressing many perennial weeds, it enriches the soil by fixing Nitrogen.
- It is also used as drought-resistant pasture in arid and semi-arid regions ⁴⁰.


TABLE 2: PRELIMINARY PHARMACOLOGICAL ACTIVITIES OF ALCOHOLIC EXTRACTS OF C. TERNATEA LINN.

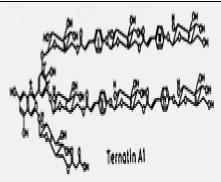
S. no.	Activity	Plant Part/	Dose/	Result
1	Mamauri	Extract Root/	Model Electroshock model induces	This improved dendritic arborization of
1	Memory enhancement	Alcohol	amnesia.	amygdaloidal neurons correlates with the increase
	Activity			in passive avoidance learning and memory in the Clitoria ternatea treated rats ⁴¹
2	Anti-epileptic	Aerial Part/	100 mg/kg p.o. /	CT significantly delayed the
	activity	Methanol	pentylenetetrazol (PTZ) and maximum electroshock (MES) –induced seizures in mice	on the set of convulsions and also delayed the duration of tonic hind limb extension in MES- induced convulsions ⁴²
3	Anti-	Root/	150 mg/kg b.w. p.o/	The study was obtaining the anti-inflammatory
	inflammatory activity	Methanol	In mice with the acetic acid- induced writhing response and mechanical stimulus by tail clip method	activity of the methanolic extract from the roots of Clitoria ternatea Linn ⁴³
4	Anti-oxidative activity	Flower/ Aqueous Extract	Determining the levels of enzymatic and non-enzymatic antioxidants	The antioxidant potential of aqueous leaf extracts of <i>Clitoria ternatea</i> was evaluated 44
5	Immunomodulatory	Petals/	alloxan-induced diabetic	These results further indicate that
	activity	Ethanol	rats	these plant extracts have immunomodulatory effects that strengthen the immune system ⁴⁵
6	Blood platelet aggregation inhibition	Flowers/ Ethanol	Platelet aggregation inhibitory activity in rabbits	The results of various reported studies showed significant inhibition of collagen and adenosine diphosphate (ADP) induced aggregation of platelets 46,47
7	Larvicidal activity	Seed/ Ethanol	The larvae of all the three species with LC ₅₀ values 65.2, 154.5 and 54.4 ppm, respectively for <i>A. stephensi</i> , <i>A. aegypti</i> and <i>C.quinquefascitus</i>	The most promising mosquito larvicidal activity ^{48,} ⁴⁹
8	Anti-diabetic activity	Leaves/ Ethanol	400 mg/kg body weight	Significantly reduced serum glucose, glycosylated hemoglobin, total cholesterol, triglycerides, urea, creatinine and the activity of gluconeogenic enzyme glucose-6-phosphatase, but increased serum insulin, HDL cholesterol, protein, liver, and skeletal muscle glycogen content and the activity of glycolytic enzyme glucokinase ^{50, 51}
9	Hepatoprotective activity	Leaves/ Ethanol	$400 \ mg/kg/$ $CCl_4 \ induced \ liver \ damage$ $in \ rats$	It can be concluded that possible prophylactic and therapeutic hepatoprotective effect of <i>Clitoria ternatea</i> leaves may be due to the presence of flavonoids which contribute to its antioxidant property ⁵²
10	Local anesthetic activity	Aerial/ Ethanol	Corneal anesthesia in rabbits and Plexus	Actively take part as Local anesthetics 53

			anesthesia	
11	Anxiolytic activity	Aerial/	460 mg/kg	The animals treated with CT (100mg/kg) showed a
		Ethanol		significant increase in the inflection ratio and
				discrimination index which provides evidence for
				the species nootropic activity ⁵⁴
12	Antihelmintic	Leaves/	Concentration of 50	The methanol extract of the root is most potent and
	activity	Ethyl Acetate	mg/ml./Indian earthworms	required very less time to paralysis and death of
		and Methanol	Pheretima	worms as compared to other extracts. The potency
			Posthuma	increases from leaves 55
13	Diuretic activity	Dried Root/	single I.V. dose	Actively take part as diuretics ⁵⁶
		Ethanol		
14	Anti-microbial	Leaves, Root/	Inhibition (22±0.5 mm)	Antibacterial activity was shown against
	activity	Ethanol	against <i>E. coli</i> at 0.75 mg.	Salmonella spp. and Shigella dysenteriae;
			Concentration and minimum	organisms causing enteric fever ⁵⁷
			with M. flavus of (14 ± 1)	
			mm) and the callus extract	
			showed maximum zones of	
			inhibition (16±2mm) against	
			S. typhi while the lowest	
			with E. coli and S. aureus	
			(12±1 mm and 12±0.9mm)	

TABLE 3: PHYTOCHEMICAL STRUCTURE PRESENT IN C. TERNATEA LINN.

S. no.	Chemical Name	URE PRESENT IN C.TERNATEA LINN. Chemical Structure
5. 110.	Taraxerol	Chennear Structure
1	Taraxeroi	HO H
		Taraxerol is a Pentacyclic triterpenoid found in the root of C . ternatea L 58 .
2	Physostigmine	CH ₃ N H CH ₃
		H _N O H ₃ C Physostigmine
		Physostigmine is a Physostigmine was used as standard and showed inhibition of AChE ⁵⁹ .
3	Kaempferol Quercetin	OH OOR3
		но
		$R_1=R_2=H$, $R_3=rhamnosyl$ $R_4=malonyl$ $R_1=OH$, $R_2=H$, $R_3=rhamnosyl$, $R_4=malonyl$ $R_1=R_2=OH$, $R_3=R_4=rhamnosyl$
		Two malonylated kaempferol and quercetin glycosides and one myricetin
		glycoside were isolated from the petals of <i>Clitoria ternatea</i> , together with
		eleven known flavonol glycosides. Their structures were identified by UV, MS, and NMR spectroscopic methods ⁶⁰
		M5, and NMK spectroscopic methods





Structure of ternatin A1, the largest ternatin in the major blue anthocyanins from *C.Ternatea* flowers ⁶¹.

TABLE 4: QUALITATIVE ANALYSIS OF THE VARIOUS PHYTO-CONSTITUENTS ON THE ETHANOL EXTRACTS OF CLITORIA TERNATEA L. OF ROOT 62

S. no.	Phytochemical Test	Results
1	Test for alkaloids	
	Dragendorff's Test	++
	Mayer's reagent	++
2	Test for saponin	+ +
3	Test for flavonoids	++
4	Test for carbohydrates	
	Benedict's Test	+ +
	Molisch's Test	++
	Fehling's Test	++
5	Test for saponins	+ +
6	Test for terpenoids	++
7	Test for tannins	++
8	Ferric chloride test for Phenol	++
9	Test for proteins	

TABLE 5: PHYSICAL ANALYSIS OF C.TERNATEA L. OF ROOT

S. no.	Parameter	Values
1	Foreign matter	Not more than 2 percent
2	Total Ash	Not more than 5 percent
3	Acid-insoluble ash	Not more than 2 percent
4	Alcohol-soluble extractive	Not less than 5 percent
5	Water-soluble extractive	Not less than 8 percent

Microscopic Characters of *C. ternatea* L. Root:

- Shows layers of rectangular, thin-walled, tangentially elongated exfoliating cork cells.
- The secondary cortex consists of rows of large, polygonal, thin-walled cells filled with starch.
- Grains, a few cells contain prismatic crystals of calcium oxalate in this region.
- Single or groups of lignified cortical fibers, distributed in the lower half of the cortex.
- Secondary phloem consists of usual elements.

- Phloem fibers in groups, a few solitary fibres also present, very long, thin-walled with the narrow lumen and pointed tips.
- Xylem fibers similar to those of phloem fibers, a few showing slit-like pits.
- Medullary 10rays 1-5 cells wide, oblong, and pitted.
- Xylem parenchyma irregular in shape and pitted walls.
- Starch grains simple as well as a compound having components, single grains are measuring 3-13 μ in dia.
- Found in the secondary cortex, phloem and xylem parenchyma.

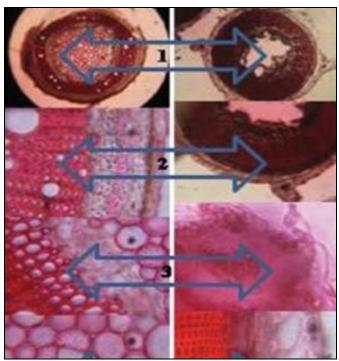


FIG. 2: TRANSVERSE SECTION OF *C. TERNATEA* L. ROOT

CONCLUSION: The widespread survey of literature exposed that C. ternatea L. is highly regarded as a universal solution in herbal medicine with diverse pharmacological activity range. This versatile medicinal plant is the unique resource of various types of chemical compounds, which are responsible for the various activities of the plant. Hence extensive investigation is needed to develop their therapeutic utility to combat diseases. As the global scenario is now altering towards the use of non-toxic plant products having traditional medicinal use, development of modern drugs from C. ternatea L. should be emphasized for the organizer of various diseases. Further evaluation needs to be carried out on C. ternatea L. to discover the concealed areas and their practical clinical applications, which can be used for the benefit of mankind.

ACKNOWLEDGEMENT: Nil

CONFLICT OF INTEREST: Nil

REFERENCES:

- 1. Padma TV: India Ayurveda. Nature 2005; 436-486.
- Bandyopadhyay U, Biswas K, Chattopadhyay I and Banerjee RK: Biological activities and medicinal properties of neem (*Azadirachta indica*). Current Sci 2002; 82(11): 1336-45.
- Kirtikar KR and Basu BD: Indian Medicinal Plants, 2nd ed. International Book Distributor, Dehradun, India 1985.

- 4. Husain S and Devi KS: Fatty acid composition of three plant species: *Clitorea ternatea, Mandulea suberosa* and *Ruta chalapensis*. Journal of the Oil Technologists Association of India 1998; 30: 162-64.
- Jain NN, Ohal CC, Shroff SK, Bhutada RH, Somani RS, Kasture VS and Kasture SB: Clitoria ternatea and the CNS. Pharmacology Biochemistry & Behavior 2003; 75: 529-36.
- Sinha A: Sitosterol from the seeds of Clitoria ternatea. Current Science 1960; 29: 180-81.
- 7. Kulkarni C, Pattanshetty JR and Amruthraj G: Effect of alcoholic extract of *Clitoria ternatea* Linn. on central nervous system in rodents. Indian Journal of Experimental Biology 1988; 26: 957-60.
- 8. Parimaladevi B, Boominathan R, Mandal SC: Antiinflammatory, analgesic and antipyretic properties of Clitoria ternatea root. Fitoterapia 2003; 74: 345-49.
- Taranalli AD and Cheeramkuczhi TC: Influence of Clitoria ternatea on memory and central cholinergic activity in rats. Pharmarmacetical Biology 2000; 38: 51-56
- 10. The Ayurvedic Pharmacopoeia, Vol- II, Part-I, 10
- The plants Database, database (version 4.0.4). National Plant Data Center, NRCS, USDA. Baton Rouge, LA 70874-4490 USA.
- Hall TJ: Adaptation and Agronomy of Clitoria ternatea L. in Northern Australia, Tropical Grasslands 1985; 19(4): 156-63.
- 13. Mukherjee PK, Kumar V, Kumar NS and Heinrich M: The Ayurvedic medicine *Clitoria ternatea* from traditional use to scientific assessment, Journal of Ethnopharmacology, 2008; 120: 291-01.
- 14. Karandikar GK and Satakopan S: Shankhpushpipharmacognostic study- *Clitoria ternatea* Linn. Indian Journal Pharmacology 1959; 21(12): 327-31.
- 15. Mukherjee PK, Kumar V, Kumar NS and Heinrich M: The Ayurvedic medicine *Clitoria ternatea* from traditional use to scientific assessment. Journal of Ethnopharmacology, 2008; 120: 291-01.
- 16. Shah V and Bole PV: Botanical identity of Shankhapushpi, Indian Journal of Pharmacology 1961; 23(8): 223-24.
- 17. Mukherjee PK, Kumar V, Kumar NS and Heinrich M: The Ayurvedic medicine *Clitoria ternatea* from traditional use to scientific assessment, Journal of Ethnopharmacology, 2008; 120: 291-01.
- Kalamani A and Michael GS: Genetic variability in Clitoria spp., Annals of Agricultural Research 2001; 22: 243-45.
- 19. Kalamani A and Michael GS: Exploitation of new ornamental types in Clitoria (Clitoria spp.), International Journal Mendel 2003; 20: 41-42.
- 20. Gomez SM and Kalamani A: Butter-fly Pea (*Clitoria ternatea*): a nutritive multipurpose forage legume for the tropics- an overview. Pakistan Journal of Nutrition 2003; 2(6): 374-379.
- 21. Sethiya NK, Nahata A, Mishra H and Dixit VK: An update on Shankhpushpi, a cognition-boosting Ayurvedic medicine. Journal of Chinese Integrative Medicine 2009; 7(11): 1001-22.
- 22. Gomez SM and Kalamani A: Butter-fly Pea (*Clitoria ternatea*): a nutritive multipurpose forage legume for the tropics- an overview. Pakistan Journal of Nutrition 2003; 2(6): 374-379.
- Chahal J, Bhatia M and GK: Journal of Pharmacy Research 2010; 3(11): 2610-14.
- 24. Morita N, Arisawa M, Nagase M, Hsu HY and Chen YP: Studies on the constituents of Foramosan Leguminosae.

- L., the constituents in the leaves of *Clitoria ternatea* L., Pharmaceutical Society of Japan 1977; 97: 649-53.
- 25. Uma B, Prabhakar K and Rajendran S: Phytochemical Analysis and antimicrobial activity of *Clitoria ternatea* Linn against extended spectrum beta-lactamase producing enteric and urinary pathogens. Asian Journal of Pharmaceutical and Clinical Research 2009; 2(4): 94-96.
- Terahara N: Eight new anthocyanins, Ternatins C1-C5 and D3 and Preternatins A3 and C4 from young Clitoria ternatea flowers. Journal of Natural Products 1998: 61(11): 1361-67.
- 27. Tiwari RD and Gupta RK: Chemical examination of the oil from the seeds of *Clitoria tematea* Linn. Journal of Oil Technology Association of India 1957; 13: 9-13.
- Vianni R and Souto SM: Oil content and fatty acid composition of *Clitoria ternatea* seeds. Arquivos da Universidade Federal Rural do Rio de Janeiro 1971; 1: 47-50.
- 29. Anonymous, Indian Medicinal Plants, vol. 2. Orient Longman, Madras 1995: 129-32.
- Nadkarni, K.M., Indian Materia Medica. Popular Publication, Bombay 1976; 354-55.
- Anonymous, Medicinal Plants of India, vol. I. Indian Council of Medical Research, New Delhi 1976: 260-61.
- Mukherjee PK, Kumar V, Mal M and Houghton PJ: Acetylcholinesterase inhibitors from plants, Phytomedicine 2007; 14(4): 289-00.
- 33. Sikdar M and Dutta U: Traditional Phytotherapy among the Nath People of Assam. Ethnomed 2008; 2(1): 39-45.
- 34. Ragupathy S and Newmaster SG: Valorizing the 'Irulas' traditional knowledge of medicinal plants in the Kodiakkarai Reserve Forest, India, Journal of Ethnobiology and Ethnomedicine 2009; 5: 10.
- Morris JB: Legume genetic resources with novel valueadded industrial and pharmaceutical use. In: Janick, J. (Ed.), Perspectives on Newcrops and NewUses. ASHS Press, Alexandria, VA, USA, 1999: 196-01.
- Nawaz AH, Hussain M, Karim M, Khan M, Jahan R and Mohammed R: An ethnobotanical survey of Rajshahi district in Rajshahi division, Bangladesh, American-Eurasian Jou of Sustainable Agricul 2009; 3(2): 143-50.
- Balakrishnan V, Prema P, Ravindran KC and Robinson JP: Ethnobotanical Studies among Villagers from Dharampur Taluk, Tamil Nadu. Global Journal of Pharmacology. 2009; 3(1): 08-14.
- 38. Michael GS and Kalamani A: Butterfly pea (*Clitoria ternatea*): a nutritive multipurpose forage legume for the tropics an overview. Pakistan Journal of Nutrition 2003; 2: 374-79.
- Nadkarni KM: Indian Materia Medica. Popular Publication, Bombay 1976: 354-55.
- Kirtikar KR and Basu BD: Indian Medicinal Plants. L.M. Basu, Allahabad, India 1935: 802.
- 41. Rai KS, Murthy KD, Rao MS and Karanth KS: Altered dendritic arborization of amygdala neurons in young adult rats orally intubated with *Clitoria ternatea* aqueous root extract, Phytotherapy Research 2005; 19(7): 592-98.
- 42. Sethiya NK, Nahata A, Mishra H and Dixit VK: An update on Shankhpushpi, a cognition-boosting Ayurvedic medicine, Journal of Chinese Integrative Medicine 2009; 7(11): 1001-22.
- 43. Parimaladevi B, Boominathan R and Mandal SC: Antiinflammatory, analgesic and anti-pyretic properties of *Clitoria ternatea* root, Fitoterapia 2003; 74: 345-49.
- 44. Hinneburg I, Dorman HJD and Hiltunen R: Antioxidant activities of extracts from selected culinary herbs and species, Food Chemistry 2006; 97(1): 122-29.

- Daisy P, Priya NN and Rajathi M: Immunomodulatory activity of *Eugenia jambolana*, *Clitoria ternatea* and *P. emblica* on alloxan-induced diabetic rats, Journal of Experimental Zoology, India 2004; 7(2): 269-78.
- Mukherjee PK, Kumar V, Kumar NS and Heinrich M: The Ayurvedic medicine *Clitoria ternatea*- from traditional use to scientific assessment, Journal of Ethnopharmacology, 2008; 120: 291-01.
- 47. Honda T, Saito N, Kusano T, Ishsone H, Funayama N, Kubota T and Araogi S: Isolation of anthocyanins (Ternatin A1, A2, B1, B2, D1and D2) from *Clitoria ternatea* cv. (double blue) having blood platelet aggregation-inhibiting and vascular smooth muscle relaxing activities, Japan Kokai Tokyo Koha 1991: 7.
- 48. Dighe NS, Pattan SR, Nirmal SA, Dake SG, Shelar MU, Dhasade VV and Musmade DS: A Review on Phytochemical and Pharmacological Profile of *Clitoria ternatea*, Pharmacologyonline 2009; 3: 204-10.
- 49. Mathew N, Anitha MG, Bala TSL, Sivakumar SM, Narmadha R and Kalyanasundram M: Larvicidal activity of *Saraca indica*, *Nyctanthes arbortristis* and *Clitoria* ternatea extracts against three mosquito vector species, Parasitology Research 2009; 104: 1017-25.
- 50. Daisy P, Santosh K and Rajathi M: Antihyperglycemic and antihyperlipidemic effect of *Clitoria ternatea* Linn. in alloxan-induced diabetic rats, African Journal of Microbiology Research 2009: 3(5): 287-91.
- Somani R: Hepatoprotective activity of *Clitoria ternatea* L. Leaves against carbon tetrachloride induced hepatic damage in rats. J of Pharmacy Res 2011; 4(10): 3540-44.
- Bhandari MJ, Chandrashekar KR and Kaveriappa KM: Medical ethnobotany of the Siddis of Uttara Kannada district. Journal of Ethnopharmacology 1995; 47: 149-58.
- Kulkarni C, Pattanshetty JR and Amruthraj G: Effect of alcoholic extract of *Clitoria ternatea* L. on central nervous in rodents. Ind Jou of Exper Biology 1988; 26: 957-60.
- 54. Mukherjee PK, Kumar V, Kumar NS and Heinrich M: The Ayurvedic medicine *Clitoria ternatea* from traditional use to scientific assessment, Journal of Ethnopharmacology, 2008; 120: 291-01.
- 55. Nirmal SA, Bhalke RD, Jadhav RS and Tambe VD: Antihelmintic activity of *Clitoria ternatea*. Pharmacology Online 2008; 1: 114-19.
- Piala JJ, Madissoo H and Rubin B: Diuretic activity of roots of *Clitoria ternatea* L. in dogs, Cellular and Molecular Life Sciences 1962; 18(2): 89.
- 57. Shahid M, Shahid A and Anis M: Antibacterial potential of the extracts derived from leaves of medicinal plants *Pterocarpus marsupium* Roxb., *Clitoria ternatea*. Korean Medical Database, Oriental Pharmacy and Experimental Medicine 2009: 174-81.
- Banerjee SK and Chakravarti RN: Taraxerol from Clitoria ternatea, Bull Calcutta School Trop Med 1963; 11: 106-07.
- Kumar V, Mukherjee K, Pal BC, Houghton PJ and Mukherjee PK: Acetylcholinesterase inhibitor from Clitoria ternatea. Planta Medica 2007; 73: 479.
- 60. Kohei K, Noda N and Suzuki M: Malonylated flavonol glycosides from the petals of *Clitoria ternatea*. Phytochemistry January 2003; 62(2): 229-37.
- 61. Norihiko, Saito N, Honda T, Toki K and Osajima Y: Structure of ternatin A1, the largest ternatin in the major blue anthocyanins from *Clitoria Ternatea* flowers. Tetrahedron Letters 1990; 31(20): 2921-24.
- Kumari M: Phytochemical screening and antioxidant activity of *in-vitro* grown plants *C. ternatea* L. Asian J of Pharmaceutical and Clinical Research 2013; 6(2): 38-42.
- 63. The Ayurvedic Pharmacopoeia, Vol- II, Part-I: 11.

ISSN: 2394-9864

How to cite this article:

Alok S, Gupta N, Kumar A and Malik A: An update on Ayurvedic herb Vishnukanta (*Clitoria Ternatea* Linn.): a review. Int J Life Sci & Rev 2015; 1(1): 1-9. doi: 10.13040/IJPSR.0975-8232.IJLSR.1(1).1-9.

All © 2015 are reserved by International Journal of Life Sciences and Review. This Journal licensed under a Creative Commons Attribution-NonCommercial-ShareAlike 3.0 Unported License.

This article can be downloaded to **ANDROID OS** based mobile. Scan QR Code using Code/Bar Scanner from your mobile. (Scanners are available on Google Playstore)